# Joint Task Force Cross Border Redispatch Flow Definitions





# **Terminology**

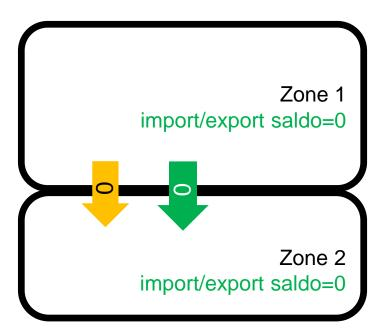


- Schedule means a reference set of values representing the Generation, consumption or exchange of electricity between actors for a given time period.
   From NC OPS
- Internal Commercial Trade (ICT) Schedule means a Schedule representing the commercial exchange of electricity within a Scheduling Area between different Market Participants or between Nominated Electricity Market Operators and Market Coupling Operators.
- Aggregated Netted External (ANE) Schedule means a Schedule representing the netted aggregation of all External TSO Schedules and External Commercial Trade Schedules between two Scheduling Areas or between a Scheduling Area and a group of other Scheduling Areas. From NC OPS



# **Assumptions**

- AC interconnections
- Set of definitions valid for NTC and FB
- Diagrams are simplified to single tie-lines between two zones regardless of number of physical tie lines, nevertheless the defintions are valid for real networks
- Power flows due to zonal imbalance are neglected (i.e. ACE = 0)
- Zone can be any applicable geographical area according to purpose e.g. control area, bidding zones, countries





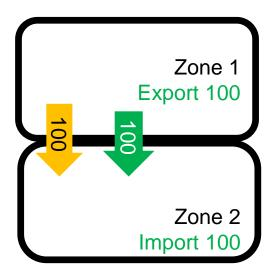




# Simple Unmeshed Network



- For a single AC network (two zones) physical flow is always equal to schedule
- The above is not the case in a meshed AC network of at least three zones. Flows come from natural laws of physics as the electrical current follows the lowest impedance regardless of any borders

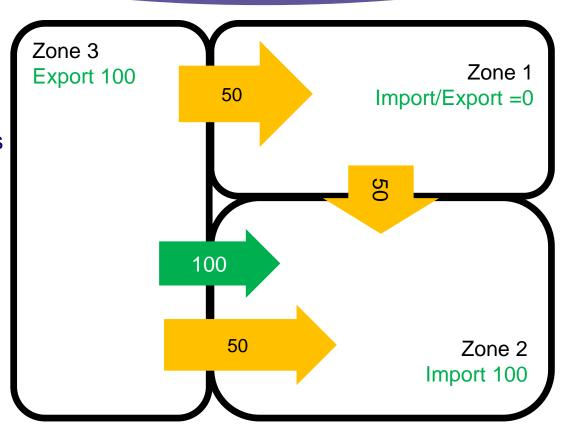




# **Simple Meshed Network**



- Example of simple AC network composed of three zones with an ANE Schedule
- Deviations between physical flows and ICT/ANE Schedules currently observed in operation
- Due to uncertainties in grid models and forecast errors, the physical flows never match 100% with the planned commercial exchanges.











# **Definition of Physical Flow**



#### **Physical Flow**

=Flow on a grid element (for a given time unit)

- Expected or Forecast = physical flows calculated from forecasting processes
- Measured = actual physical power flows measured in real-time



# **Basic Physical Flow Definitions**



Physical power flow types can easily be classified according to zonal (A, B, C) allocation of source, sink and line

Source	Sink	Line	Flow Type
Α	Α	Α	Internal Flow
Α	В	A or B	Import/Export flow
Α	Α	B or C	Loop Flow
Α	В	С	Transit Flow

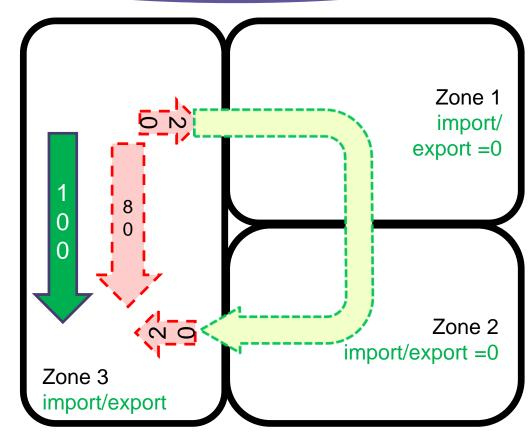
Physical Flow= (Loop Flow)+(Internal Flow)+(Transit Flow)+(Import /Export Flow)



### **Internal Flows & Loop Flows**



- Internal Commercial Trade (ICT)
   Schedules create Internal Flows and potentially Loop Flows in a meshed AC network, depending on the electrical distance between source and sink.
- An Internal Flow is defined as the physical flow on a line where the source and sink and the complete line are located in the same zone.
- A Loop Flow is defined as the physical flow on a line where the source and sink are located in the same zone and the line or even part of the tie-line is located in a different zone.



In this simplified example these flows are visible as there is no source or sink in Zones 1 and 2





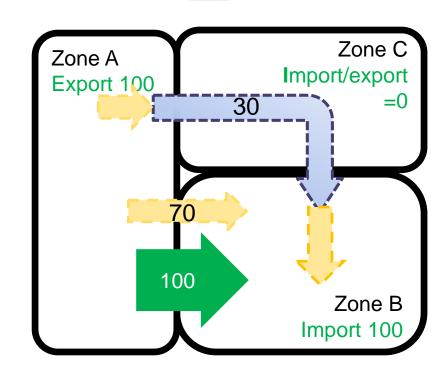




#### **Import/Export Flow & Transit Flows**



- Aggregated Netted External (ANE)
   Schedules create Transit Flows and/or export/import flows in a meshed AC interconnection. The sum of these flows on a border are the Allocated flows.
- An Import/Export Flow is defined as the physical flow on a line that belongs completely either to the zone with the source and/or the sink.
- A Transit Flow is defined as the physical flow on a line where the source, sink and the line or even part of the tie line are all located in different zones
- Transit and Import/Export flows depend on actual generation & load pattern as well as network and zone configuration.



In this simplified example these flows are visible as there is only source in A and a sink in B

# **Summary Physical Flows**



A flow has it's source at a power plant and it's sink at a point of consumption.

A physical flow uses lines as medium of transport.

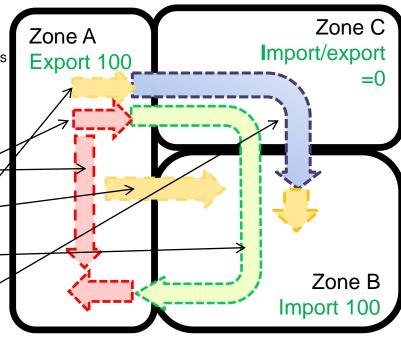
A line could carry different kinds of flows at the same time, which summate to the measurable physical flow.

In a meshed AC interconnection

- Internal Commercial Trade Schedules create internal flows and potentially loop flows

 Aggregated Netted External Trade Schedules create transit flows and/or export/import flows.

Source	Sink	Line	Flow Type
Α	Α	Α	Internal Flow
Α	В	A or B	Import/Export Flow
Α	Α	B or C	Loop Flow —
Α	В	С	Transit Flow



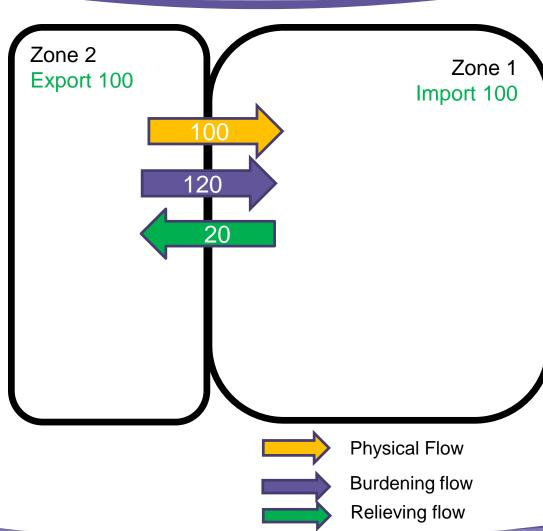
- An **Internal Flow** is defined as the physical flow on a line where the source and sink and the complete line are located in the same zone.
- A **Loop Flow** is defined as the physical flow on a line where the source and sink are located in the same zone and the line or even part of the tie-line is located in a different zone.
- An Import/Export Flow is defined as the physical flow on a line that belongs completely either to the zone with the source and/or the sink
- A **Transit Flow** is defined as the physical flow on a line where the source, sink and the line or even part of the tie line are all located in different zones.



# **Burdening / Relieving Flows**



- A burdening flow is a component of the physical flow on a specific line which flows in the same direction as the Measured/forecasted physical flow.
- A relieving flow is a component of the physical flow on a specific line which flows in the opposite direction as the measured/forecasted physical flow.
- All basic and derived flows can be classified as either burdening or relieving.





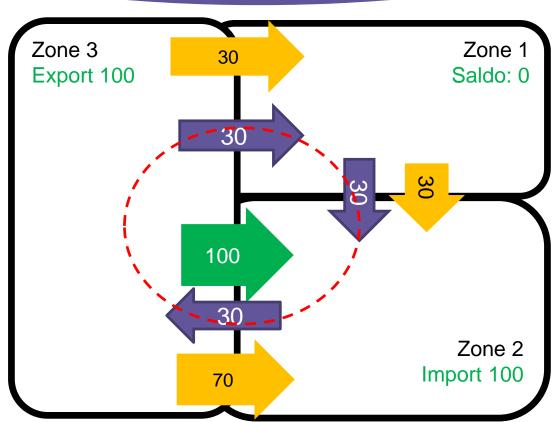




#### **Unscheduled Flows**



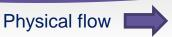
- Unscheduled flows are defined as the difference between Physical Flows and the ANE Schedule on a border between two Zones
- Unscheduled flows as a result of an ICT/ANE are always close up in a loop







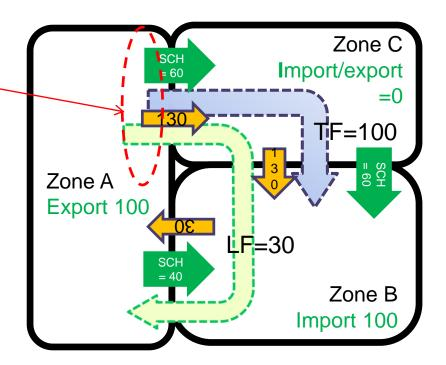
ANE Schedule



# **Example for unscheduled flows**



- Unscheduled flows (UF) are defined as the difference between Physical Flows (PF) and the ANE Schedule (SCH) UF = PF - SCH = 70
- Unscheduled flows consist of Loop flows = 30 and the difference between Import/Export/Transit flows and ANE schedule = 40

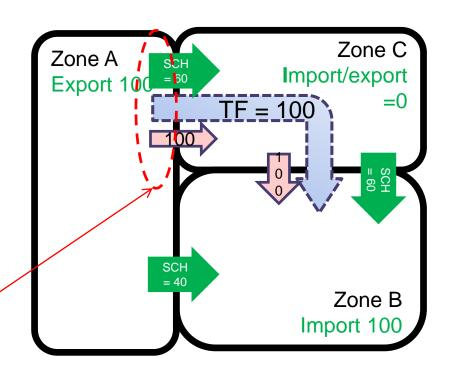






#### Allocated flows / unscheduled allocated flows

- Allocated Flow (AF) is the sum of the transit flow and import/export flow on a border or network element
- Allocated Flows are the physical flows without loop flows
- Unscheduled Allocated Flow (UAF) is the difference between the Allocated Flow and the ANE Schedules on a border





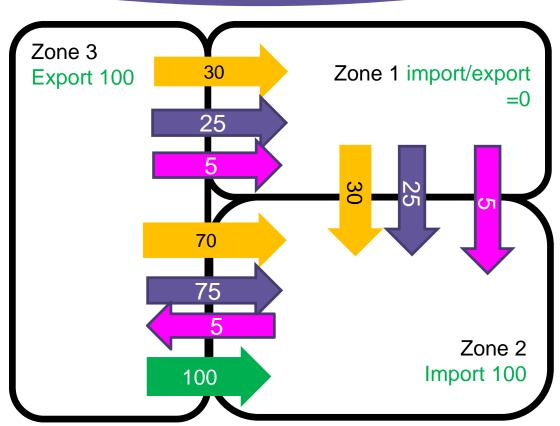


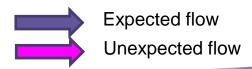


# **Unexpected Flows**



 Unexpected flows are the difference between measured and expected physical flows











#### **Direct Flows**

- Direct flows are a subset of import/export flows.
- A direct flow is the flow going directly between two zones resulting from the ANE between those zones

